

Police Force of a State serving outside that state

Central Industrial Security Force

Indo Tibetan Border Force

GREF in Border Road **Organisation**

Coast Guard

Air Force How do I Vote A guide for Service Voters

GREF in Border Road 을 Organisation 훈

Coast Guard

Assam Rifles

Government of India officials posted outside India

Central Industrial **Security Force**

Who is a Service Voter

Those serving in the Armed Forces of the Union

Those serving in
a Force to which the
Army Act 1950 applies
(Assam Rifles, CRPF, BSF,
ITBF, GREF in Border Road
Organisation, Central
Industrial Security
Force etc.)

3

Those employed under the Government of India, in a post outside India

4

Member of an Armed Police Force of a State, and serving outside that state

Wife of a Service Voter, if she is ordinarily residing with him, shall also be eligible to be enrolled in the part meant for Service Voters in the constituency concerned*

^{*} This facility is not available to the husband of a female service voter under the existing law

Greater Participation for a Stronger Democracy

Getting Started: Registration in the Electoral Roll

Enrol as a **Service Voter**



Find out the name of your Constituency and Part in the district/state of residence



Fill 2 copies of

- Form 2 for Armed forces;
- Form 2A for Armed Police Force;
- Form 3 for Govt officials serving abroad

Fill the Declaration Form & submit to the Record Office or nodal officer



Wife of a Service Voter can be enrolled in the same part on the basis of declaration made by her husband in the form and no separate declaration is required from her



OR Enrol as a General Elector



Alternatively you can also opt to enrol as General Elector at place of posting, if it's a peace station.

You can remain a
Service Voter of your
native constituency or
register as a General
Voter at place of
posting (if peace station
posting).





Remember to get your name deleted as a Service Voter, when you enrol as a General Elector.

Casting your Valuable Vote: How To Fill The Ballot Paper

Service Voter


When there is an election in your native constituency, Returning Officer (RO) of your constituency will send you the postal ballot alongwith two envelopes, a declaration and instructions for voting.

No postage stamp

need be affixed by



Record your vote by placing clearly a mark X or ✓ opposite the name of the candidate of your choice on the ballot paper; your vote will be invalid if the mark does not clearly indicate your choice.



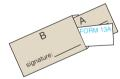
you. It may be noted that the ballot has to reach the RO before the time fixed for commencement of counting of votes which would be mentioned in the instruction sheet.



After closing the larger cover, send it to the RO by post or messenger.



Give your full signature in the space provided on the cover marked `B'. The serial number of ballot paper should be entered on the smaller envelope (Form 13B) in the column meant for it, if the same is not already entered by the RO before sending it to you.



Place the Declaration and also the smaller cover marked 'A' containing the ballot paper in the larger cover marked 'B', which already bears the address of the Returning officer. Do not put your signature, any word, sign or any other mark on the ballot paper other than the mark required to record your vote







After recording your vote, place the ballot paper in the smaller cover marked 'A' sent with the ballot paper; close the cover and secure it by seal or otherwise



The officer will attest your signature and return the declaration to you; you must not show your ballot paper to the attesting officer nor tell him how you have voted Sign the declaration in **Form 13A** in the presence an officer appointed by the Commanding Officer of the Unit, ship or establishment. Remember to mention the serial number of the postal ballot in the declaration in the place meant for the same.




Your Vote shall be invalid if:

- √ If you vote for more than one candidate
- If the mark does not clearly indicate your choice, you mark in between two names
- If you put your signature, any word or sign on the ballot paper
- If the cover is not sealed/ pasted
- If the declaration in Form
 13A is not found on opening the outer envelope
- √ If declaration in Form 13A does not carry your signature or attestation by competent officer

Classified Service Voter

Once you are registered as a Service Voter, you (if you are serving in armed forces or in a force to which Army Act applies) can opt for voting through PROXY as a Classified Service Voter, meaning, you can nominate somebody to vote in your place



Fill Form 13F and get it attested by the CO and send it to your proxy for his / her signature before a Notary / First Class Magistrate



Proxy can submit the Form to the concerned Returning Officer (RO)



If you are at native place (for leave), both you and your proxy can sign

Form 13F before a Notary / First

Class Magistrate and send to the

RO

Application for appointment of a proxy should be received by the RO before the last date of filing of nomination papers by political candidates (approximately 16 days before the poll day)

Proxy should be ANY ordinary adult resident of that constituency, may not be registered elector but must not be disqualified to be an elector.

Proxy appointed by you shall vote physically in your native constituency in the Polling Station.



Proxy can be changed or you can revert back to postal ballot by filling **Form 13G** and submitting to RO.

Once appointed, your proxy will continue until his/ her appointment is revoked by you

General Voter

You can vote at the Polling Station of your Constituency in your place of posting. You cannot appoint a PROXY in this case.



Keeping In Mind: Points to Remember



While wife can be enrolled in the part for Service Voter, husband/son/ daughter cannot be enrolled

not place the declaration form 13A inside the smaller envelope which is meant only for the marked postal ballot paper. The declaration alongwith the smaller envelope should be kept inside the larger envelope.

You can also opt to enrol as General Voter at place of posting, if it's a peace station posting but remember



No person can
be enrolled on more
than one electoral roll
i.e. when you enrol as a
service voter you have to
submit a declaration - that
you did not get enrolled
as a General Voter



Founded in 1950, the **Election** Commission conducts the entire process of elections to the office of the President. Vice President. Parliament and the State Assemblies In the performance of its functions ECI not only prepares, maintains and periodically updates the Electoral Rolls, supervises the nominations of candidates, registers political parties, monitors the election campaigns and funding of candidates, but also ensures active and aware electoral participation of the second largest population in the world through its SVEEP programme.

The Constitution of India grants its every eligible citizen, regardless of gender, religion, caste, education, socio economic status or location - a right to vote and every vote carries the same value. Hence. it becomes imperative for all citizens to actively partake in the electoral process, ensuring many other rights by utilizing the right to vote.

Systematic Voters' Education and Electoral Participation (SVEEP) is a programme to educate citizens, electors and voters about the electoral process and to enhance people's participation in the processes. SVEEP is based on a three-pronged strategy of

INFORMATION- To meet any gaps in information about the What, Where, When and How of registration and voting process

MOTIVATION- To plug the gaps in motivation among people, catering to the Why posed by the people

FACILITATION- To facilitate the citizens by making their electoral participation, easier, convenient and friendly.

CONTACT US: Help at Hand

Download requisite forms at **www.eci.nic.in** and find all the information you need at **www.nvsp.in** Also get updates, participate in exciting online competitions and win exclusive ECI merchandise on SVEEP Portal at **www.ecisveep.nic.in**



Systematic Voters' Education & Electoral Participation (SVEEP)

Election Commission of India Nirvachan Sadan, Ashoka Road New Delhi-110001

Telephone: 011-23717391-98 ext. 283, 314, 436